# Treasury Strategies' Quarterly Corporate Cash Briefing™ for 3Q 2014

### Presented by:

Monie Lindsey, Managing Director Tony Carfang, Partner

9 October 2014







## **Agenda**



**Corporate Cash Levels** 

**Basel III's Liquidity Coverage Ratio** 

**Central Bank Reserves: The Untold Story** 

**Money Fund Regulations and Your Investment Policy** 

### Roundtable:

- Federated Investors
- Fitch Ratings



# **Corporate Cash Levels**



The Power of Experience®



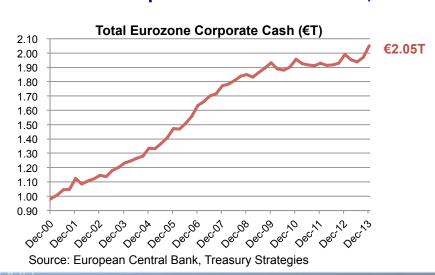


### US corporate cash as of June 30, 2014

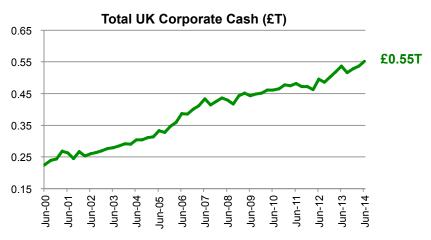


Source: Federal Reserve, Treasury Strategies

### Eurozone corporate cash as of Dec 31, 2013

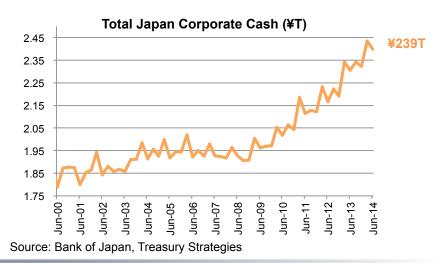


### UK corporate cash as of June 30, 2014



Source: Office of National Statistics, Treasury Strategies

### Japanese corporate cash as of June 30, 2014





# **Corporate Cash as % GDP by Region**



Country/Region	June 2000	June 2014
United States	9%	11%
Eurozone	14%	21%
United Kingdom	25%	34%
Japan	36%	49%

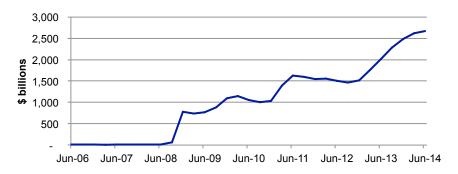
Source: Treasury Strategies' estimate



### **Reserve Balances**

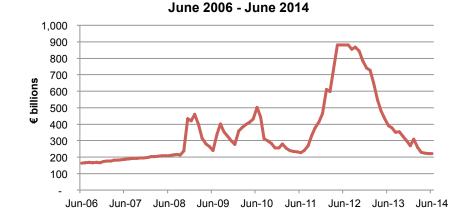


#### Bank Reserve Balances at the US Federal Reserve June 2006 - June 2014



Source: Federal Reserve H3 Report, Treasury Strategies

# Bank Reserve Balances at the ECB



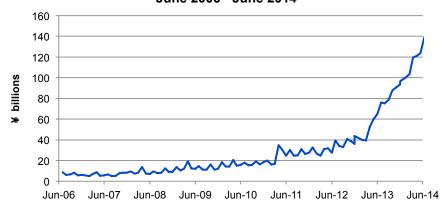
Source: European Central Bank, Treasury Strategies

### Bank Reserve Balances at the BOE June 2006 - June 2014



Source: Bank of England, Treasury Strategies

#### Bank Reserve Balances at the BOJ June 2006 - June 2014



Source: Bank of Japan, Treasury Strategies



# **LCR Plank of Basel III**



The Power of Experience®



### **Basel III's Liquidity Coverage Ratio**



This could be the single most impactful regulation for corporate treasurers in the post-crisis era.

To ensure that banks around the world have sufficient funding to withstand a crisis, Basel III requires banks to reclassify corporate deposits into two categories and restrict how each type can be used.

#### **OPERATIONAL DEPOSITS**

- Are used in your company's daily cash management and payments operations.
- Banks are free to use your operational deposits to make loans, leases, and conduct other general banking activities.

#### **NON-OPERATIONAL DEPOSITS**

- Are in excess of your daily needs OR interest-sensitive deposits not subject to 30-day withdrawal limitations.
- Banks can no longer use these deposits in their general banking operations.
- Banks must invest these deposits only in high-quality liquidity assets (HQLA).
- Since the return on HQLA assets is low, these deposits will have little value to a bank.

Not all banks and not all bank customers will be impacted in the same way.





### **Basel III's Liquidity Coverage Ratio**



# LCR significantly alters the economics of a banking relationship, both from your perspective and your bank's perspective.

- Most banks will look to attract operational deposits and discourage non-operational deposits.
  - Banks will encourage you to move your excess cash into 30-day or longer time deposits or else take them out of the bank.
  - Banks will encourage you to concentrate more of your operating services with them.
- We expect to see changes in service pricing as well as new service products and rate structures.

### The attractiveness of your deposits will depend on:

- The volatility of your cash flow
- Your ability to accurately forecast your cash flow
- The <u>mix and amount</u> of services you buy from your bank
- The <u>nature of the business activity</u> which underpins your transactions (e.g., commercial transactions vs. financial transactions)
- Legal arrangements surrounding your accounts

It is likely that at some point, you will need to redesign your operational banking structure or reallocate your deposits.



# **Central Bank Reserves: The Untold Story**





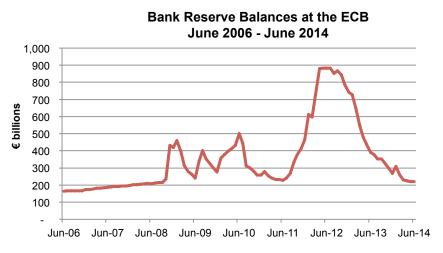


### Is it a \$1 Trillion transatlantic arbitrage or coincidence?

### Either way, there could be implications for corporate treasurers as this unwinds.

# Bank Reserve Balances at the US Federal Reserve June 2006 - June 2014 3,000 2,500 1,500 1,000 500 Jun-06 Jun-07 Jun-08 Jun-09 Jun-10 Jun-11 Jun-12 Jun-13 Jun-14

Source: Federal Reserve H3 Report, Treasury Strategies



Source: European Central Bank, Treasury Strategies

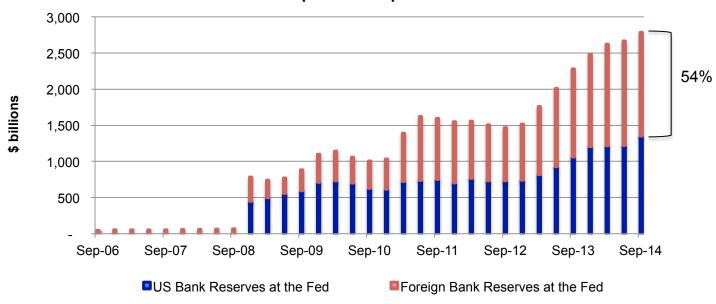




# **Central Bank Reserves: The Untold Story**



### Growth and Source of Bank Reserves at the US Fed Sept 2006 - Sept 2014



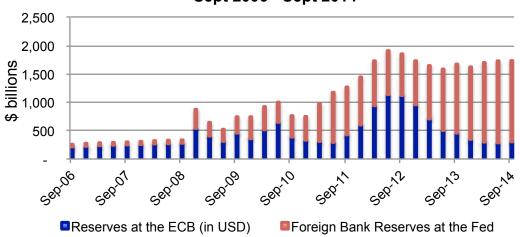
Source: Federal Reserve H3 Report, Treasury Strategies











Source: Federal Reserve H3 Report, European Central Bank, Treasury Strategies

### Assets and Liabilities of Foreign-Related Institutions in the U.S.

	Reserves at the Fed*	Net due to related foreign offices
December 2009	\$387	-\$352
August 2014	\$1,435	\$596
Net Change	\$1,047	\$948

**USD Billions** 

Source: Federal Reserve H8 Report, Treasury Strategies

<sup>\*</sup>As a proxy for reserves, we use a Fed statistic which includes vault cash, items in the process of collection and balances due from other depository institutions, as well as reserves at the Fed since these other categories are likely to be relatively small.



# **Money Fund Regulations and Your Investment Policy**



The Power of Experience®



# Do new US Money Fund regulations require changes to corporate investment policies?





Money Fund regulations have been produced to enhance the safety and liquidity of MMFs, protect investors and reduce systemic risks in the overall financial markets.

Overview of the Regulations:

- Fluctuating NAV
- Possibility of Liquidity Fees or Exit Gates
- Enhanced Disclosure and Stronger Portfolio Management Requirements
- Institutional Prime and Institutional Municipal Funds

Final regulations address many of the concerns raised by Treasury Strategies and others.

- Significant recordkeeping relief under new US Treasury/IRS guidance
- Relief from the "wash sale" rule
- Preservation of amortized cost accounting for securities maturing in 60 days or less
- Enhanced tools for fund boards to act in the best interests of fund shareholders

These four items go a long way toward preserving the investor utility provided by MMFs.





# Do new US Money Fund regulations require changes to corporate investment policies?





### This requires careful evaluation of the language in the current investment policy.

- A stated objective of "preservation of principal" does not necessarily rule out VNAV funds.
  - Even commercial paper and government securities fluctuate in value daily.
  - Unless held to maturity, all money market instruments fluctuate.
- A stated objective of "daily liquidity" does not necessarily rule out funds subject to fees or gates.
  - Fees and gates are board *options*, not requirements. The "requirement" in the regulation is that the board act in the best interests of the fund shareholders.
  - The fee is analogous to an early withdrawal penalty in a bank time deposit. Each can be avoided by continuing to hold the instrument.
  - Gates are analogous to "bank holidays" and withdrawal suspensions extremely rare, but authorized under various statutes.
  - Even an FDIC-insured deposit at a failed bank can be "gated." Regulations stipulate only that the FDIC must begin the process of resolving a bank failure within forty eight hours.
- More restrictive language such as "a constant net asset value" requirement would necessitate a policy change to permit continued investment.

It's not clear to Treasury Strategies how many policies will need to be altered.

However, we strongly recommend that you initiate a dialogue with your superiors.



# **Game Changers**

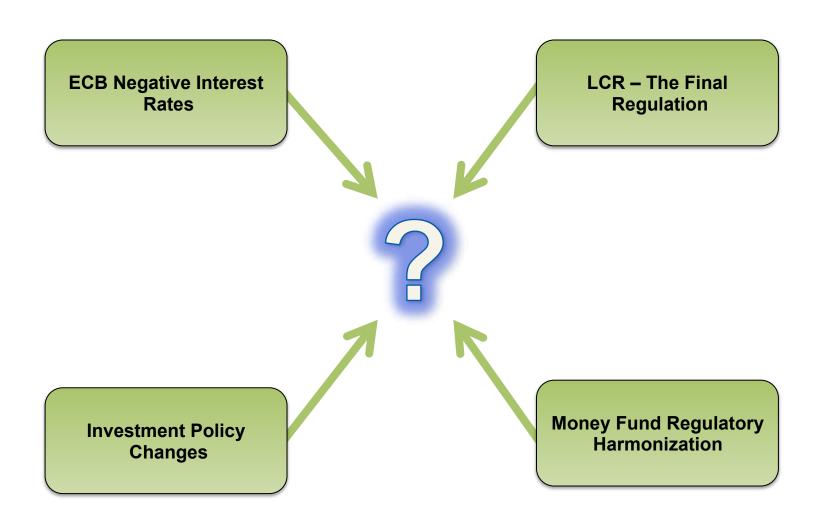


The Power of Experience®



### **Potential Game Changers**









### **Speakers**







**Tony Carfang** Partner 312.628.6921

Tony\_Carfang@TreasuryStrategies.com



**Deborah Cunningham** Chief Investment Officer 412.288.8481

Dcunningham@federatedinv.com



Monie Lindsey@TreasuryStrategies.com





Ian.Rasmussen@fitchratings.com







Please feel free to join our Financial Services Regulation Group on LinkedIn http://www.linkedin.com/e/vgh/1799642





### **About Treasury Strategies, Inc.**





### Who We Are

Treasury Strategies, Inc. is the leading treasury consulting firm working with corporations and financial services providers. Our experience and thought leadership in treasury management, working capital management, liquidity and payments, combined with our comprehensive view of the market, rewards you with a unique perspective, unparalleled insights and actionable solutions.

### What We Do

### **Corporations**

We help you maximize worldwide treasury performance and navigate regulatory and payment system changes through a focus on best practices, technology, liquidity and controls.

### **Treasury Technology**

We provide guidance through every step of the technology process. Our expert approach will uncover opportunities to optimize the value of your treasury through fully integrated technology solutions.

#### **Financial Services**

Our experience, analytic approach and benchmarks provide unique consulting solutions to help you strengthen and grow your business.

### **Locations**

**Chicago • London • New York** 

### **Accreditations**



### **Connect with Us**



www.TreasuryStrategies.com/ content/networking-communities



@TreasuryStrat



# About Federated Investors, Inc.



#### FIRM PROFILE

### \$379.8 BILLION IN AUM

#### **History of Quality and Innovation**

- Founded and headquartered in Pittsburgh, PA, 1955
- Offices in New York, Rochester, Boston, Dublin, Frankfurt, London and Melbourne
- 1,400+ employees worldwide, including 223 investment professionals and 84 Chartered Financial Analysts
- Pioneer of money market and fixed income funds

### **Publicly Traded**

- · NYSE listed: FII
- Employees share in approximately 20% of firm's ownership

#### **Investment Management Singular Focus**

- · Committed to delivering long-term outperformance
- Strategies utilize risk management process and maintain style consistency

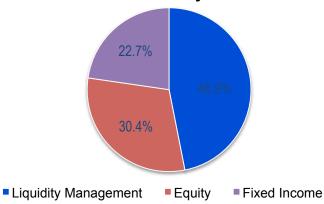
#### **Well-Resourced Investment Teams**

- Experienced specialized teams committed to delivering long-term outperformance
- Deep historical commitment to proprietary research
- Majority of investment professionals' compensation directly tied to performance



\*Liquidation portfolios comprise of 12.2% of firm-wide fixed income total.

### **4Q Revenue by Source**



Asset breakdown as of 12/31/12





### **About Fitch Ratings**



# **Fitch**Ratings

Fitch Ratings is a leading provider of credit ratings, commentary, and research. Dedicated to providing value beyond the rating through independent and prospective credit opinions, Fitch Ratings offers global perspectives shaped by the strong local market experience and credit market expertise. The additional context, perspective and insights we provide help investors to make important credit judgments with confidence.

Fitch Group is a global leader in financial information services with operations in more than 30 countries. In addition to Fitch Ratings, the group includes Fitch Solutions, an industry-leading provider of credit risk products and services, and Fitch Learning, a preeminent training and professional development firm. Fitch Group is jointly owned by Paris-based Fimalac, S.A. and New York-based Hearst Corporation.

For additional information, please visit www.fitchratings.com.

